# Investigating & Responding Ransomware Incidents

**Anurag Khanna** 

#### What will we talk about today?

- Ransomware!
- Anatomy of a ransomware attack
- Key technical trends

<u>Takeaway</u>: Understand the ransomware attacks. prepare, prevent and respond.

#### **Primary Motivations & Objectives**

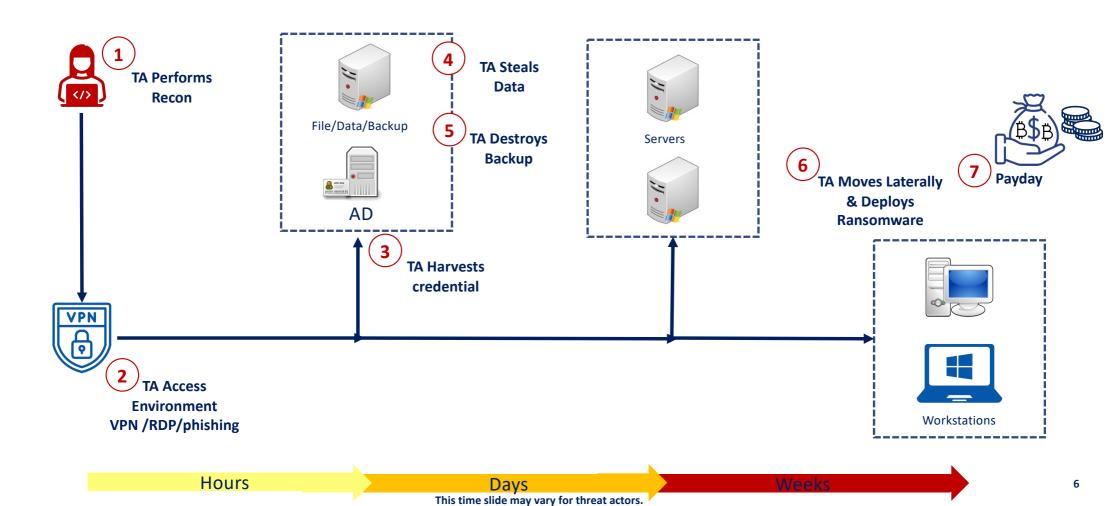
- Primary motivations
  - Get Paid! Threat Actor with a business model
  - Sometimes deploy ransomware on servers and endpoints
  - Sometimes destroy backups making it difficult to recover
  - Exfiltrate critical data from systems for extortion

#### **Battling Ransomware**

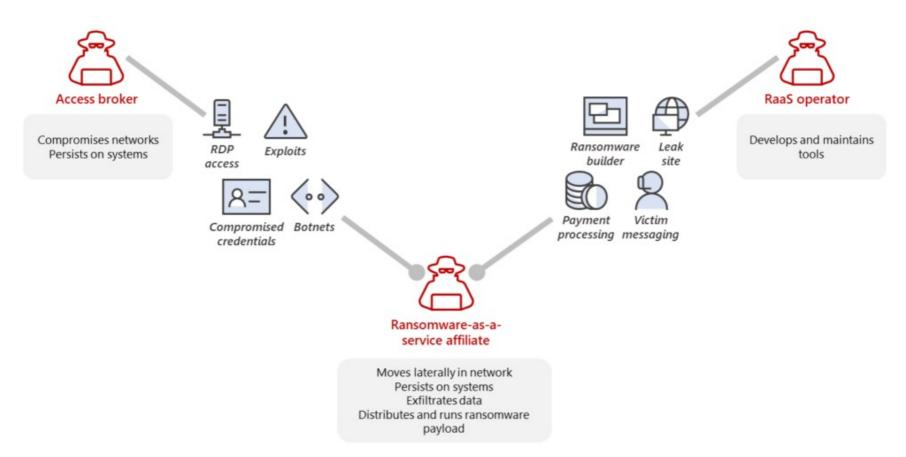
#### Ransomware is a business problem!

- Today we will talk about technical response to the problem
- Responding to Ransomware needs a business response

#### **Anatomy of Ransomware attack**



#### Ransomware as a Service



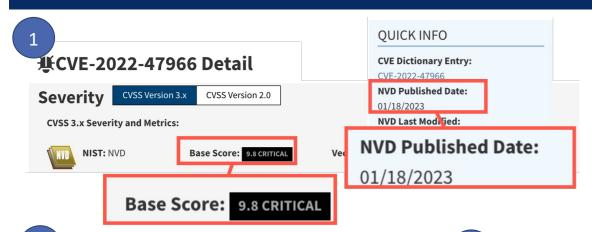
https://www.microsoft.com/en-us/security/blog/2022/05/09/ransomware-as-a-service-understanding-the-cybercrime-gig-economy-and-how-to-protect-yourself/

7

#### **Initial Access**

- Single Factor VPN
  - Yes, it is still a thing. Probably still the most common Initial Access vector
  - Password guessing/ password spraying
  - Credential stuffing is effective
- Even if you have MFA
  - Do you have it on ALL accounts?
  - Sim Swapping is more real than ever SCATTEREDSPIDER
  - MFA Spam attacks work
  - Legacy authentication enabled?
  - MFA configuration/registration?

#### **Example of Initial vector – Manage engine Vulnerability**



CVE-2022-47966: Rapid7 Observed
Exploitation of Critical ManageEngine
Vulnerability

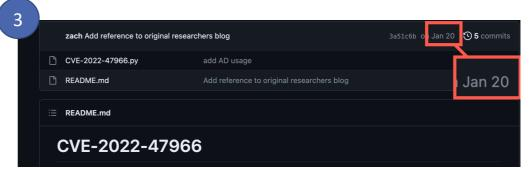
Jan 19, 2023 7 min read | Glenn Thorpe

In ○ ○ ○

Jan 19, 2023 Jan 2023 20:23:13 GMT

Emergent threats evolve quickly, and as we learn more about this vulnerability, this blog post will evolve, too.

Rapid7 is responding to various compromises arising from the exploitation of CVE-2022-47966 ⋈, a pre-authentication remote code execution (RCE) vulnerability impacting at least 24 on-premise ManageEngine products. CVE-2022-47966 stems





Products

Solutions

Company

Support Events

FREE DOWNLOADS

Home » Security Advisory

### Security advisory for remote code execution vulnerability in multiple ManageEngine products

Severity: Critical

CVE ID: CVE-2022-47966

#### Details:

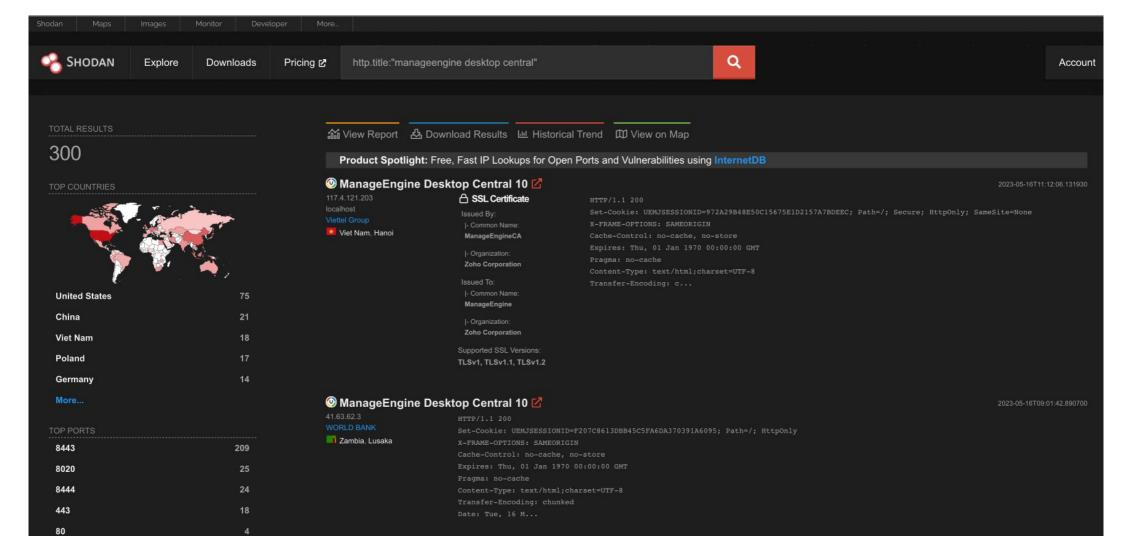
This advisory addresses an unauthenticated remote code execution vulnerability reported and patched in the following ManageEngine OnPremise products due to the usage of an outdated third party dependency, Apache Santuario.

ManageEngine On-Demand/cloud products are not affected by this vulnerability.

#### Applicability

This advisory is applicable only when SAML SSO is/was enabled in the ManageEngine setup.

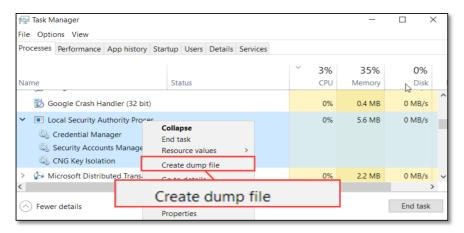
Product Name	Impacted Version(s)	Fixed Version(s)	Released On
Access Manager Plus*	4307 and below	4308	7/11/2022
Active Directory 360**	4309 and below	4310	28/10/2022
ADAudit Plus**	7080 and below	7081	28/10/2022
ADManager Plus**	7161 and below	7162	28/10/2022
ADSelfService Plus**	6210 and below	6211	28/10/2022
Analytics Plus*	5140 and below	5150	7/11/2022
Application Control Plus*	10.1.2220.17 and below	10.1.2220.18	28/10/2022
Asset Explorer**	6982 and below	6983	27/10/2022
Browser Security Plus*	11.1.2238.5 and below	11.1.2238.6	28/10/2022
Device Control Plus*	10.1.2220.17 and below	10.1.2220.18	28/10/2022



ManageEngine Desktop Central 10

More...

#### **Credential Theft – Local System**



Task Manager



```
C:\Tools>procdump -ma lsass.exe C:\tools\lsass.dmp
....

[04:02:26] Dump 1 initiated: C:\tools\lsass1.dmp

[04:02:26] Dump 1 writing: Estimated dump file size is 43 MB.

[04:02:26] Dump 1 complete: 43 MB written in 0.1 seconds

[04:02:26] Dump count reached.
```

#### **SysInternals Procdump**



C:\Tools>createdump -u -f lsass.dmp -d 640
Writing full dump to file lsass.dmp
Dump successfully written

**Dotnet Createdump** 



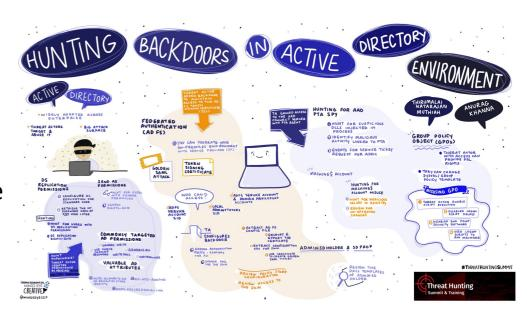
#### **Credential Theft** - Keys to the Kingdom - Dumping NTDS.DIT

```
C:\temp>powershell ntdsutil.exe 'ac i ntds' 'ifm' 'create full c:\temp\ntd' q q
Copying registry files...
Copying c:\temp\ntd\registry\SYSTEM
Copying c:\temp\ntd\registry\SECURITY
Snapshot {ddb1f6fa-a650-4f5b-b49e-074db672985e} unmounted.
IFM media created successfully in c:\temp\ntd
```

**Stealing NTDS.DIT** 

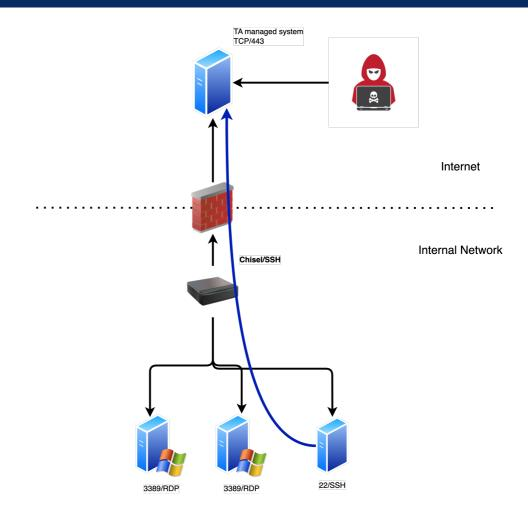
#### Persistence – I am there!

- Persistent methods to maintain long term access
  - Backdoors and Implants
  - Valid Credentials connecting over VPN
  - Out of Band management software
    - AnyDesk, TeamViewer, ConnectWise
  - Stealthier approaches



#### Remote Tunnels – You do not see me

- Pivoting and Lateral Movement
- Chisel/SSH/Ngrok etc
- Can you detect this?



#### **Data Exfiltration - Actions on Objectives**

- Techniques that adversaries use to steal data from the network
- Traditional/common way is to perform data staging
  - Create Archives (zip, 7zip, rar, etc.) and delete once exfiltrated
  - Often chunked in small files, to ensure successful file transfer

#### **Data Exfil Options**

- Open a web-browser, signin/up, upload (more common than what is sounds)
  - OneDrive, SharePoint, GoogleDrive, MEGA, Box, DropBox, Cloud Storage,
- Rclone
  - Very common, Supports lot of cloud services
- File Transfer
  - WinSCP, FileZilla ...
- HTTP connections

#### How about these?

#### How about:

- Shares/Drives accessed over VPN
- Remote Desktop Protocol (RDP)/Mapped drives (No logging)
- TeamViewer/AnyDesk
- Remote Management Tools
- Often more difficult to investigate/detect

#### Detect/Investigate data exfil

Network traffic is probably your best bet

- Firewall/Traffic logs/Netflow
  - Traffic spikes and traffic to unknown IP address
- Just know traffic went out, nothing more



19

#### **Host based artifacts**

### Falcon OverWatch Threat Hunting Contributes to Seamless Protection Against Novel BlackCat Attack

March 23, 2022 Falcon OverWatch Team From The Front Lines



Featured ✓

Re

Upon investigation, OverWatch quickly uncovered the adversary's use of "sender2" — identified as a file exfiltration tool (also known as Exmatter) — that was executed remotely with PsExec from an unmanaged host.

The sample sender2 executable crawls the computer for files with a list of file extensions and is configured to send them to a remote server via the SFTP or WebDAV protocols. In the activity observed by OverWatch, the tool was set to evade detection in the following ways:

- It executes using the parameter -nownd, causing the tool's window to be hidden during execution.
- At the completion of its execution, it launches a PowerShell command to forcibly stop the sender2 process and delete the executable.

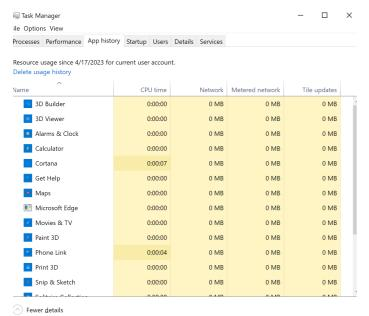
#### Self-deletion powershell.exe command:

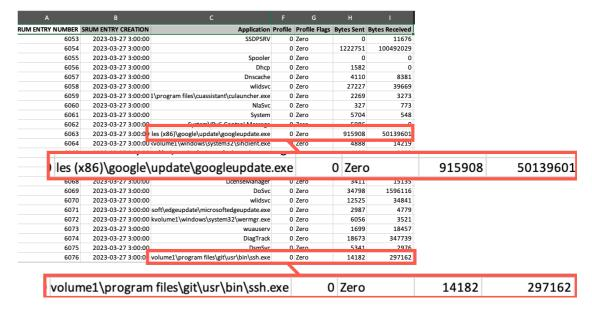
powershell.exe -WindowStyle Hidden -C  $path = '\l REDACTED \ 123\$ 

#### **SRUM**

#### SRUM is the System Resource Usage Monitor

- Built-in to Windows, part of the diagnostic policy service
- Maintains a 30-day history of system activity including programs executed, Wi-Fi networks, network use statistics, energy usage, and more





21

#### **Ransomware Impact**

- Once data exfil is complete/initiated, <u>sometimes</u> Threat Actors perform ransomware execution
- Backups
  - TAs destroy backups
  - Disable recovery mechanisms like Volume Shadows
  - Clear logs/tracks

#### **Ransomware Deployment**

Multiple ways to perform encryption:

- Group Policy Objects (GPOs)
- SCCM
- Manage Engine
- PsExec

Often targets are selected after scanning the environment using scanners

• Angry IP Scanner, Masscan

#### **Hypervisor Jackpotting - Targeting VMware ESXi with ransomware**

- Bare-Metal/ Type-1 Hypervisor
- Runs directly on the host
- Based on Linux

#### Hypervisor Jackpotting - Targeting VMware ESXi with ransomware

Three step process to encrypt ESXi:

- Gain interactive access via SSH (valid credentials)
- List and terminate running VM processes prior to encryption,
- Target the vmfs/volumes datastore path to encrypt disk volumes and snapshots

If SSH is disabled, Threat Actors often enable this by accessing the ESXi console for HTTPS

# Hypervisor Jackpotting, Part 1: CARBON SPIDER and SPRITE SPIDER Target ESXi Servers With Ransomware to Maximize Impact



February 26, 2021 Eric Loui - Sergei Frankoff Research & Threat Intel

## Hypervisor Jackpotting, Part 2: eCrime Actors Increase Targeting of ESXi Servers with Ransomware

August 30, 2021 Michael Dawson From The Front Lines

## Hypervisor Jackpotting, Part 3: Lack of Antivirus Support Opens the Door to Adversary Attacks

May 15, 2023 CrowdStrike Services - CrowdStrike Intelligence Research & Threat Intelligence

#### **VMware Recommendations**

- Ensure ESXi is not exposed to the Internet
- Ensure ESXi management interface is isolated
- SSH is disabled
- Regularly back up ESXi datastore volumes

#### Must do to protect against Ransomware

- Implement Multi Factor Authentication MFA for ALL users on ALL external facing services
  - Remove non approved remote management tools
- Limit Privileged Access in your environment
  - Minimize accounts with domain privileges
    - Domain Admin is not the only privileged group
- Use Unique Local Admin Passwords
  - Local Administrator Password Solution is your BFF
- Patch Management is critical
  - PATCH PATCH devices, servers and clients
- Backups, offline or WORM

### Thanks for listening!

@khannaanurag



https://threathunting.dev/talks/